

MUNDUS



Mundus

Package content

Mundus UV-C Phone Disinfector and Qi Wireless Charger | Cable 180 cm (6 ft) | Power adapter.

Product overview

Thank you for choosing Mundus from Einova. Simultaneously clean and charge with Mundus: one UV-C lamps, tow UV-C-LED lights, ozone, and titanium dioxide kill 99.99% of surface bacteria and viruses of items placed inside the dual chamber with UV-C light, and charges your Qi-enabled device at the same time. Compatible with all Qi-enabled devices. Please read the user manual before using the product.

How to use

1. UV-C Light Smartphone Disinfector

One powerful UV-C lamp, two UV-C LEDs, ozone, and titanium dioxide kill 99.99% of viruses and bacteria in one fast 8-minute disinfection cycle.

2. Qi Wireless Charger

The Qi wireless charging spot on the top of the unit lets you wirelessly charge Qi-enabled devices including iPhone 8 and newer, AirPods, Samsung Galaxy S8, S9, S9 Plus, and many more.

3. Simultaneous Charger-Disinfector

Use both of the above capabilities simultaneously for powerful combination cleaning and charging.

Quadruple Disinfection

Mundus uses four distinct methods of disinfection that together destroy 99.99% of surface viruses and bacteria. Mundus has been certified by Intertek and the Environmental Protection Agency as a safe and effective surface sterilizer.

- 1. One UV-C lamp emits UV-C light, tuned to 264 nm to hit germicidal peak. The UV-C light works by damaging the microbial DNA.
- 2. Two UVC-LED lights also emit UV-C light, but of a slightly higher lightwave frequency than the UV-C lamps. Together, the two sources of UVC light exert maximum light pressure and target a much broader spectrum of surface microbes.
- 3. The UV-C lamp naturally creates small amounts of human-safe levels of ozone. The ozone molecules destroy the cell wall of surface viruses and bacteria.
- 4. The inner chamber is covered in titanium dioxide. Titanium dioxide has a catalytic effect UV-C light and ozone, amplifying their efficacy.

Instructions

- 1. Connect Mundus to the power adapter, and plug the wall charger into a power outlet.
- 2. Disinfect your smartphone by placing it inside Mundus and closing the lid. The lid will seal automatically thanks to the magnetic closure. Please see the section LED indicator light below for more information.
- 3. Wirelessly charge your Qi-enabled device by simply laying it on the dedicated spot on the Pure surface.

Smartphone positioning

Adjust the smartphone position to ensure proper alignment with the charging coil of Mundus, marked by the logo. Direct contact required for wireless charging.

Note about UV-C light protection

If the top cover is opened before the disinfection cycle is completed, the UV-C lamps and LEDs will turn off automatically and the cycle will be paused until the lid is closed again. Your eyes will always be completely protected from the effects of UV-C light.

LED indicator light

The touch-sensitive LED indicator light is in the shape of a circle, divided into four quarters that blink according to the completion status of the sterilization cycle. One full sterilization cycle takes 8 minutes to complete.

The LED light remains OFF when simply connected to the power supply.

Press the LED light to begin a sterilization cycle. The first quarter of the circle will begin to blink, signaling that the sterilization cycle has begun.

After 2 minutes: The first quarter of the LED circle will stop blinking and remain steadily ON. The second quarter will begin blinking.

 $After \ 4 \ minutes: \ Half \ of \ the \ LED \ circle \ will \ remain \ steadily \ ON. \ The \ third \ quarter \ of \ the \ circle \ will \ begin \ blinking. \ At \ this \ point, \ the \ substantial \ part \ of \ the \ sterilization \ cycle \ is \ now \ completed.$

After 6 minutes: Three-quarters of the circle will remain steadily ON. The final quarter of the circle will begin blinking.

After 8 minutes: The full LED circle will remain steadily ON, signalling that the sterilization cycle is completed.

The full circle will remain ON until the lid is opened.

Opening the lid mid-cycle will cause the LED light to pause any blinking and remain steady, signaling that the cleaning cycle has been interrupted and is not yet complete.

Specifications

MUNDUS Dimensions: 19,5 x 12 x 6,5 cm (7.6 x 4.7 x 2.5 in) | Wireless output: 5W, 7.5W, 10W fast charge | USB-C input: 5V 3A, 9V 2A, 12V 1.5A | Color: White. 5W UV-C: 1x LAMP + 2x LEDs. CABLE 180 cm (6 ft). POWER ADAPTER Input: 100-240V 50-60Hz 0.5A | Output: QC 3.0 5V 3A, 9V 2A, 12V 1.5A 18W max.

Troubleshooting

If the product is not working properly please first check the troubleshooting guide below. If your situation differs from normal conditions, please try to solve the issue or call customer service at 44 (808) 178 7288 Mon-Fri 9am-5pm (GMT). For full troubleshooting visit our website:

www.einova.com/store/support/troubleshooting

Does the power outlet work? (normal conditions: yes)

Are you using the provided power adapter? (normal conditions: yes)

Try charging your smartphone directly with the power adapter using your cable. Does it work? (normal conditions: yes) Is the cable correctly attached to the adapter? (normal conditions: yes)

Has Mundus been dropped or damaged?(normal conditions; no)

Is your smartphone officially compatible with Qi wireless charging or equipped with a working Qi receiver? (normal conditions: yes)

Is the smartphone correctly aligned with the coil position of Mundus (as shown in the relevant section of the manual)? (normal conditions: yes)

Is there any metal between your smartphone and the charger? (normal conditions: no)

Safety information

Please read this safety information carefully before using the product to prevent injury to yourself or others and damage to your device.

Please keep this manual for future reference.

Do not damage the charging cable. Doing so may cause electric shock or fire.

Keep the product away from hot surfaces and sharp corners.

Do not carry or drag the product by the cable.

Do not use the product if one or more of its components are damaged or faulty.

Do not look directly at UV light.

Protect eyes & skin from exposure to UV light.

The product contains electronic parts. Keep your device dry. Humidity and liquids may damage the electronic circuits of the device and may cause electric shock and fire.

Handle the product with care. Do not drop your device. It may get damaged or may malfunction.

Do not disassemble, modify, or repair the product. Any alteration or modification of your device may void the manufacturer's warranty. If your device needs servicing, contact the manufacturer.

Do not modify the product in any way. Any modification may increase the risk of injury.

Do not bite or suck on the device. Doing so may damage the device or result in an explosion or fire.

WARNING: CHOKING HAZARD, Keep out of the reach of children.

If you notice strange smells or smoke coming from your device, stop using it immediately. Continuing to use the device may result in fire or explosion.

Continuous exposure to UV light may cause darkening and yellowing inside the inner chamber, similar to exposure to sunlight after a period of time. This is a normal phenomenon and does not affect the sanitizing performance.

Prolonged exposure to UV light may cause the plastic materials to become discolored or brittle.

Do not use the device for anything other than its intended use. The device may malfunction or may cause an electric shock or fire.

Do not leave a battery on prolonged charge when not in use.

Never dispose of the device in a fire.

Avoid exposing your device to very cold or very hot temperatures. Extreme temperatures may damage the charger and reduce the lifespan of the device.

Do not throw away the product with the household trash. The product needs to be recycled and disposed of responsibly.

Limited warranty

For product warranty visit our website at the page www.einova.com/store/support/download-area

This product is meant for use only with appropriate devices. Please consult your device packaging to determine whether this product is compatible with your particular device. Manufacturer will not be responsible for any damages you or any third party that may suffer as a result of use, intended or unintended, or misuse of this product. You agree to indemnify Manufacturer for any resulting injury or damage if the product is used with an unintended device. Product names, logos, brands and other trademarks referred to within this product are property of their respective trademark holders. These trademark holders are not affiliated with our company, our products or our website. They do not sponsor or endorse our materials.



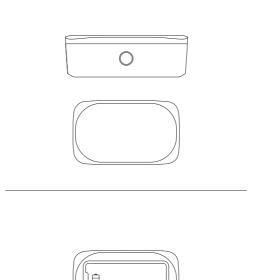


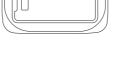




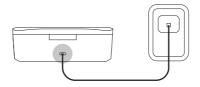














by EGGTRONIC









www.einova.com support@einova.com